Quantum Roller Blinds Collection







in the details

Luxaflex® has been adding style and sophistication to New Zealand windows since the 1950's.

Our design heritage is founded on innovation for today and tomorrow while taking care to celebrate the beauty in the details. To us, form and function are synonymous. Consistently pushing the boundaries, we are proud to be the market-leaders in daylight regulation and solar heat control solutions.





Larger Roller Blind Headbox

Introducing the larger and improved Luxaflex® Roller Blind Headbox, giving the ultimate in total Blockout solution. The new 100mm Headbox now supports longer drop Roller Blinds on the thickest of Blockout fabrics, as well as providing a solution for the Heavy Duty motorised 65mm Quantum® hardware.

The new larger Headbox is also compatible with the existing Side Channels to provide a complete Blockout solution. Modern Contemporary design following the same principles as the existing smaller 89mm Headbox. Snap on front cover for easy installation in Reveal or Face installations.
New End Cap design to enable securing of the Front cover / Fascia with a screw that is concealed in the underside of the end cap.
Provide drops up to the maximum of 3.3 metres on the 50mm tube, and 2.6 metres on the 65mm tube using the thickest fabric 0.85mm. Longer drops possible on thinner fabrics (up to 5 metres) for 0.5mm thickness.
Compatible with existing side channels for a complete Blockout solution. Available in Anodised, Black, Magnolia and White.


Dual Fascia with End Caps

The Dual Fascia is the latest innovation to the Luxaflex® Quantum Dual Roller Blind product range. This allows the top of the exposed Roller Blinds to be discretely hidden away providing a neat ultra-modern finish for Dual Roller Blind applications. The completely redesigned brackets offer an easy snap on front cover for trouble free installation for inside or face fit installations. The new Dual Fascia maintains compatibility with our current side channels for a complete Dual Roller Blind Blockout solution.


Latest innovation	New End Cap design can be used in all installation types and simply slides into position. Allows for drops up to 3.3 metres on the 50mm tube with the thickest fabric.
Operations	Same side chain control or opposite side chain control supported as well as motorised operation.
Seamless integration	Has the ability to combine two side channels together for a double-sided channel system. New Dual Fascia design coordinates perfectly with the existing Quantum Hardware System.
Colours	Available in Anodised, Black and White.

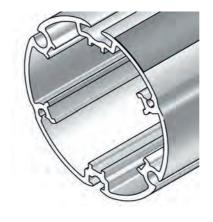
New bracket design





Features and Benefits







Innovative tube brake

Re-engineered 65mm tube

Slim line rotatable chain drive

Heavy Duty Chain System

Luxaflex® Heavy Duty Roller Blinds with Quantum Technology are available with chain drive operation, and provide a cost effective solution where large windows need to be covered. This system allows for single blinds that can extend to 3.8m wide while supporting drops up to 5.5m on supported fabrics. Available in black and white hardware.

Innovation	Featuring an innovative chain brake that has been relocated inside the roller tube which reduces the size of the chain drive and results in a smaller light gap at the chain end. Minimal light gaps of 17mm for the chain end and 14mm for the idle end.
Quiet and smooth	New rotatable clutch design allows for multidirectional control, which is both quiet and smooth in operation.
Light and easy	New counterbalance spring for light and easy operation regardless of the total weight of the blind. It also features a built-in native stop which prevents over rotation.
Adjustable	The adjustable spring-loaded idle end allows for easy installation and on-site adjustments to match light gaps on each side. All Luxaflex® Heavy Duty Chain blinds come on a new 65mm tube which has been engineered to reduce deflection over large expanses.

Stockist:

New Zealand Window Shades Head Office 15 Lady Ruby Drive, Auckland, 2013

P 0800 223 224 E customerservice@nzwindowshades.co.nz W www.luxaflex.co.nz



